

# The Unit Circle

The unit circle can be used to calculate the trigonometric functions  $sin(\theta)$ ,  $cos(\theta)$ ,  $tan(\theta)$ ,  $sec(\theta)$ ,  $csc(\theta)$ , and  $cot(\theta)$ . It utilizes (x,y) coordinates to label the points on the circle, where x represents  $cos(\theta)$  of a given angle, y represents  $sin(\theta)$ , and  $\frac{y}{x}$  represents  $tan(\theta)$ . Theta, or  $\theta$ , represents the angle in degrees or radians. This handout will describe unit circle concepts, define degrees and radians, and explain the conversion process between degrees and radians. It will also demonstrate an additional way of solving unit circle problems called the triangle method.

## What is the unit circle?

The unit circle has a radius of one. The intersection of the x and y-axes (0,0) is known as the origin. The angles on the unit circle can be in degrees or radians.

<u>Degrees</u> Degrees, denoted by °, are a measurement of angle size that is determined by dividing a circle into 360 equal pieces.

The circle is divided into 360 degrees starting on the right side of the x-axis and moving counterclockwise until a full rotation has been completed. In radians, this would be  $2\pi$ . The unit circle is shown on the next page.

# **Converting Between Degrees and Radians**

In trigonometry, most calculations use radians. Therefore, it is important to know how to convert between degrees and radians using the following conversion factors.

<b>Conversion Factors</b>	
$Degrees  imes rac{\pi}{180^\circ} = Radians$	
$Radians \times \frac{180^{\circ}}{\pi} = Degrees$	

# Example 1:

Convert 120° to radians.

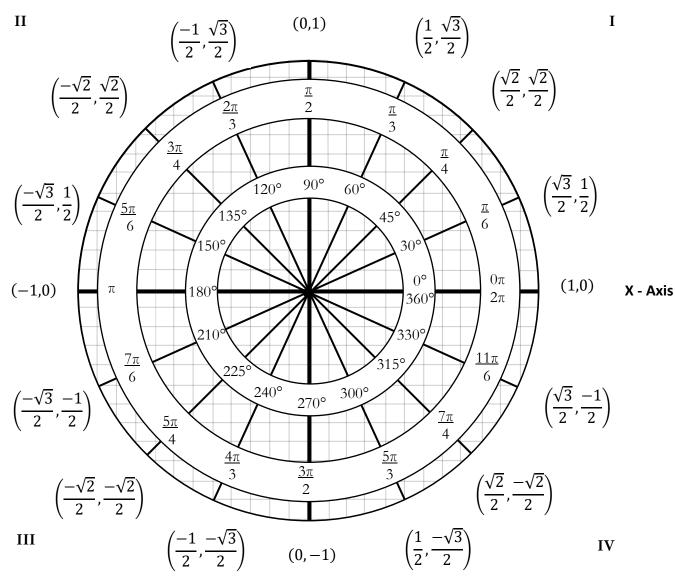
Step 1: If starting with degrees, 180° should be on the bottom of the conversion factor so that the degrees cancel.

$$120^{\circ} \times \frac{\pi}{180^{\circ}} = \frac{120^{\circ}(\pi)}{1(180^{\circ})} = \frac{2\pi}{3}$$



**The Standard Unit Circle** 

Y - Axis



Key: 
$$(Cos(\theta), Sin(\theta))$$
  
 $Tan(\theta) = \frac{Sin(\theta)}{Cos(\theta)}$ 

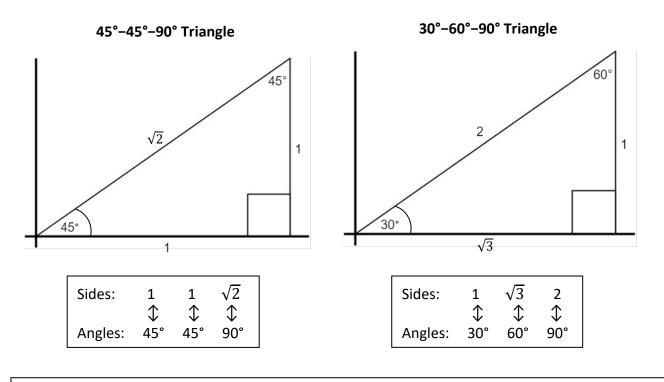
22Provided by the Academic Center for Excellence 2

The Unit Circle Updated October 2019



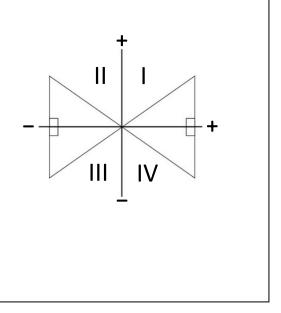
## The Unit Circle by Triangles

Another method for solving trigonometric functions is the triangle method. To do this, the unit circle is broken up into more common triangles: the 45°–45°–90° and 30°–60°–90° triangles. Some examples of how these triangles can be drawn are below.



#### Triangle Method Steps

- 1. Choose a triangle.
  - If the angle inside the trigonometric function is divisible by 45, use the 45°-45°-90° triangle.
  - If the angle is divisible by 30 or 60, use the 30°-60°-90° triangle.
- 2. Draw the triangle in the correct quadrant, with the hypotenuse pointed towards the origin.
  - Add negative signs on the sides if necessary.
- 3. Analyze the triangle.
- 4. Rationalize and simplify.





#### Example 2:

Use the triangle method to solve:

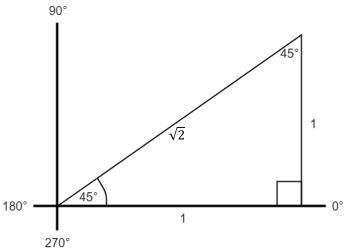
*Cos*(45°)

Step 1: Choose a triangle.

Because 45 is divisible by 45, use the 45°–45°–90° triangle.

Step 2: Draw the triangle in the correct quadrant.

This triangle will be in quadrant I because 45° is between 0° and 90°.



Step 3: Analyze the triangle.

Remember that  $cos(\theta)$  represents  $\frac{Adjacent}{Hypotenuse}$ . Here, the adjacent side to  $\theta$  (or 45°) is 1, and the hypotenuse is  $\sqrt{2}$ . This results in  $cos(45^\circ) = \frac{1}{\sqrt{2}}$ .

Step 4: Rationalize the denominator.

The denominator is rationalized by removing the square roots. Do this by multiplying the numerator and denominator of the resulting fraction  $\frac{1}{\sqrt{2}}$  by the radical in the denominator  $\sqrt{2}$ .

$$\cos(45^\circ) = \frac{1}{\sqrt{2}} \times \frac{\sqrt{2}}{\sqrt{2}}$$
$$\cos(45^\circ) = \frac{\sqrt{2}}{2}$$



#### Example 3:

Use the triangle method to solve:

*Tan*(240°)

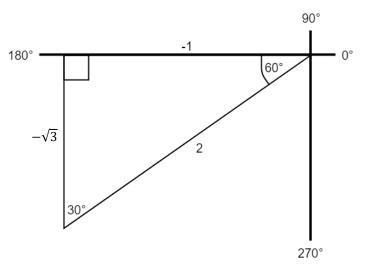
Step 1: Choose a triangle.

Because 240 is divisible by 30, use the 30°–60°–90° triangle.

Step 2: Draw the triangle in the correct quadrant.

This triangle will be in quadrant III because 240° is between 180° and 270°. Additionally,

60° will be the angle near the origin because 240° is 60° more than 180°.



Step 3: Analyze the triangle.

Note that  $\tan(\theta)$  represents  $\frac{Opposite}{Adjacent}$ . Here, the opposite side is  $-\sqrt{3}$  while the adjacent side is -1. This results in  $tan(240^\circ) = \frac{-\sqrt{3}}{-1}$ . Step 4: Simplify.

The negatives cancel each other out to leave  $\frac{\sqrt{3}}{1}$ , which is  $\sqrt{3}$ .

 $Tan(240^\circ) = \sqrt{3}$ 



### **Practice Problems:**

Find the exact value of the problems below using either the standard unit circle or the triangle method.

- 1.)  $\sin \frac{4\pi}{3}$ 2.)  $\cos \frac{11\pi}{6}$ 3.)  $\operatorname{Tan} \frac{\pi}{3}$ 4.)  $\cos \frac{-2\pi}{3}$  (Hint: Instead of rotating counterclockwise around the circle, go clockwise.) 5.)  $\sin \frac{-\pi}{2}$ 6.)  $\operatorname{Tan} 2\pi$ 7.)  $\operatorname{Tan} \frac{\pi}{2}$ 8.)  $\cos \frac{9\pi}{4}$  (Hint: For angles larger than 360°, continue going around the circle.) Answers:
  - 1.)  $\frac{-\sqrt{3}}{2}$ 2.)  $\frac{\sqrt{3}}{2}$ 3.)  $\sqrt{3}$ 4.)  $\frac{-1}{2}$ 5.) -1 6.) 0
  - 9.) Undefined  $(\frac{1}{0}$  cannot occur/does not exist)

7.)  $\frac{\sqrt{2}}{2}$