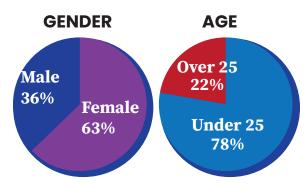
GERMANNA AT-A-GLANCE 2022-23

Top-ranked in Virginia • Recognized as an Aspen Institute Top 150 Community College

• Designated as a Military & Military Spouse Friendly College

STUDENTS: 11,829





Student-faculty ratio 23-to-1 Retention rate 69.8%*

Germanna serves students in seven Virginia counties and one city as well as 20 states and countries across the world

LOCATIONS

- A Fredericksburg Area Campus
- **B** Locust Grove Campus
- Barbara J. Fried Center
- Daniel Technology Center
- Fredericksburg Center for Advanced Technology
- Global: Germanna.edu

AFFORDABILITY & FINANCIAL SUPPORT

- In-state & military tuition \$164 per credit hour or under \$10,000 total for an associates degree
- One million+ scholarship dollars awarded

PATHWAYS

Advanced Manufacturing & Education & Skilled Trades & Healthcare & Public Service & Safety & Science, Math & Engineering

College & University Transfer

Computer & Information Technology

Short-term certifications • Transferable associate degrees • Workforce credentials

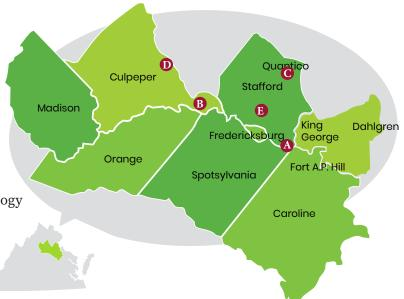
TOP TRANSFER PARTNERS

UMW • VCU • GMU • ODU • JMU • VSU • UVA

SUPPORT SERVICES

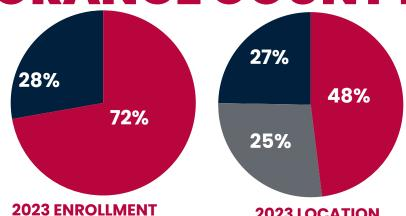
Academic advising
Accessibility resources
Career assessment
& planning
Counseling
Food pantry

Library & research support
Math & writing help
Mentoring support
Technology access
Transportation & housing
Tutoring



^{*} Represents regular enrolled students who have not graduated

ORANGE COUNTY



TOP FIVE PROGRAMS

General Studies Health Professions Preparation General Studies Pre-BSN **Business Administration** Cybersecurity

- Dual Enrollment
- Regular

2023 LOCATION

- In Person
- Online
- Both

STUDENTS ENROLLED

	2018-19	2019-20	2020-21	2021-22	2022-23 [†]
All	525	549	632	580	590
Dual	98	117	154	134	165
Regular	430	432	485	446	429

CLASS LOCATION

	2018-19	2019-20	2020-21	2021-22	2022-23 †
In Person	343	341	146	148	188
Online	143	152	484	382	334
Both	159	195	34	112	170

RACE

	2018-19	2019-20	2020-21	2021-22	2022-23
Asian	3	8	10	3	7
Black	54	66	76	69	64
Hispanic	40	51	55	61	62
White	380	387	434	383	393
Other	48	37	57	64	64

GENDER

	2018-19	2019-20	2020-21	2021-22	2022-23
Female	345	345	411	381	383
Male	178	200	218	192	195
Unknown	2	4	3	7	12

FINANCIAL AID AWARDED

YEAR	STUDENTS	AMOUNT	PELL	AMOUNT	SCHOLARSHIP	AMOUNT
2018-19	215	\$855,237.99	143	\$430,178.86	59	\$61,589.86
2019-20	217	\$854,898.95	151	\$417,377.47	68	\$85,812.88
2020-21	243	\$934,971.31	175	\$544,439.93	66	\$83,767.76
2021-22	214	\$817,385.79	148	\$476,293.84	50	\$65,685.35
2022-23†	205	\$761,223.31	143	\$465,390.71	31	\$52,741.21

Dr. Janet Gullickson, President jgullickson@germanna.edu • (540) 891-3031