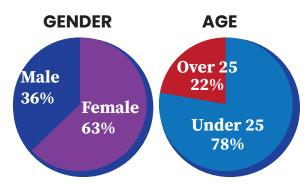
GERMANNA AT-A-GLANCE 2022-23

Top-ranked in Virginia • Recognized as an Aspen Institute Top 150 Community College

• Designated as a Military & Military Spouse Friendly College

STUDENTS: 11,829





Student-faculty ratio 23-to-1 Retention rate 69.8%*

Germanna serves students in seven Virginia counties and one city as well as 20 states and countries across the world

LOCATIONS

- A Fredericksburg Area Campus
- **B** Locust Grove Campus
- Barbara J. Fried Center
- Daniel Technology Center
- Fredericksburg Center for Advanced Technology
- Global: Germanna.edu

AFFORDABILITY & FINANCIAL SUPPORT

- In-state & military tuition \$164 per credit hour or under \$10,000 total for an associates degree
- One million+ scholarship dollars awarded

PATHWAYS

Advanced Manufacturing & Education & Skilled Trades & Healthcare & Public Service & Safety & Science, Math & Engineering

College & University Transfer

Computer & Information Technology

Short-term certifications • Transferable associate degrees • Workforce credentials

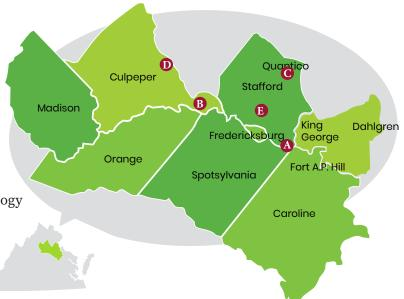
TOP TRANSFER PARTNERS

UMW • VCU • GMU • ODU • JMU • VSU • UVA

SUPPORT SERVICES

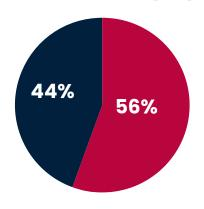
Academic advising
Accessibility resources
Career assessment
& planning
Counseling
Food pantry

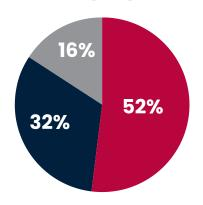
Library & research support
Math & writing help
Mentoring support
Technology access
Transportation & housing
Tutoring



^{*} Represents regular enrolled students who have not graduated

MADISON COUNTY





TOP FIVE PROGRAMS

Nursing
General Studies
Business Administration
General Studies Pre-BSN
Health Professions Preparation

2023 ENROLLMENT

- Dual Enrollment
- Regular

2023 LOCATION

- In Person
- Online
- Both

STUDENTS ENROLLED

	2018-19	2019-20	2020-21	2021-22	2022-23 [†]
All	198	184	202	177	180
Dual	115	91	92	76	101
Regular	83	93	111	101	80

CLASS LOCATION

	2018-19	2019-20	2020-21	2021-22	2022-23 [†]
In Person	148	130	90	80	103
Online	34	45	113	85	64
Both	42	44	19	30	31

RACE

	2018-19	2019-20	2020-21	2021-22	2022-23 [†]
Asian	3	3	1	2	1
Black	6	6	5	5	5
Hispanic	4	8	9	9	10
White	172	156	170	143	149
Other	13	11	17	18	15

GENDER

	2018-19	2019-20	2020-21	2021-22	2022-23
Female	128	113	129	116	106
Male	69	70	73	61	73
Unknown	1	1	0	0	1

FINANCIAL AID AWARDED

YEAR	STUDENTS	AMOUNT	PELL	AMOUNT	SCHOLARSHIP	AMOUNT
2018-19	33	\$154,014.80	26	\$89,593.29	7	\$17,426.51
2019-20	46	\$199,677.64	35	\$113,723.00	18	\$30,986.04
2020-21	60	\$239,629.08	43	\$146,886.42	21	\$21,997.50
2021-22	59	\$203,125.28	43	\$129,599.51	11	\$14,912.00
2022-23†	37	\$187,516.50	29	\$126,670.00	6	\$10,332.50

Dr. Janet Gullickson, President jgullickson@germanna.edu • (540) 891-3031